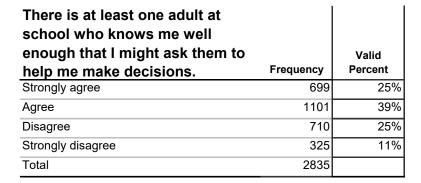
2870 (90%) of 7th grade students completed the 2019 BSD Middle School Student Survey

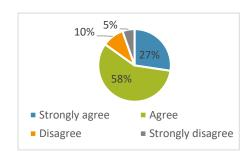
I feel welcome and accepted at		Valid
this school.	Frequency	Percent
Strongly agree	783	27%
Agree	1645	58%
Disagree	278	10%
Strongly disagree	154	5%
Total	2860	

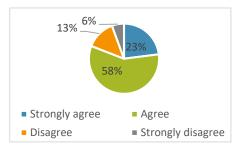
I generally feel safe at my school.	Frequency	Valid Percent
Strongly agree	655	23%
Agree	1648	58%
Disagree	385	14%
Strongly disagree	159	6%
Total	2847	

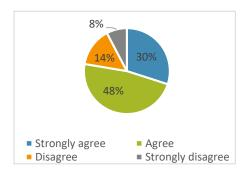
There is at least one adult at school who really cares about		Valid
me.	Frequency	Percent
Strongly agree	850	30%
Agree	1353	48%
Disagree	416	15%
Strongly disagree	218	8%
Total	2837	

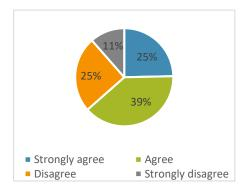


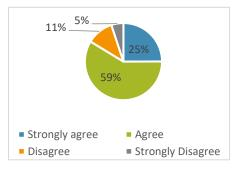
My thinking has grown or changed as a result of new learning.	Frequency	Valid Percent
Strongly agree	709	25%
Agree	1670	59%
Disagree	319	11%
Strongly Disagree	144	5%
Total	2842	







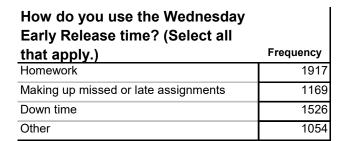




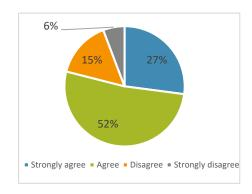
In general, I receive personal feedback from my teachers on how I can improve my school performance.	Frequency	Valid Percent
Strongly agree	766	27%
Agree	1468	52%
Disagree	432	15%
Strongly disagree	163	6%
Total	2829	

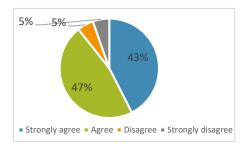
My teachers believe I can learn.	Frequency	Valid Percent
Strongly agree	1180	43%
Agree	1300	47%
Disagree	147	5%
Strongly disagree	149	5%
Total	2776	

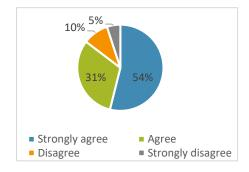
Early release has allowed me to be better prepared for my		Valid
classes.	Frequency	Percent
Strongly agree	1529	54%
Agree	891	31%
Disagree	273	10%
Strongly disagree	143	5%
Total	2836	

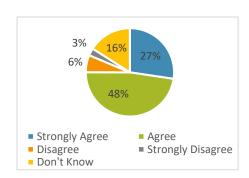


My teachers set high expectations for me.	Frequency	Valid Percent
Strongly Agree	776	27%
Agree	1353	48%
Disagree	178	6%
Strongly Disagree	77	3%
Don't Know	453	16%
Total	2837	



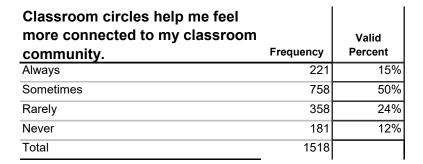






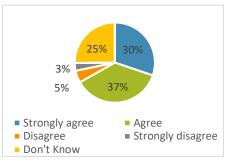
My teachers expect me to attend		Valid
college.	Frequency	Percent
Strongly agree	843	30%
Agree	1023	37%
Disagree	136	5%
Strongly disagree	88	3%
Don't Know	702	25%
Total	2792	

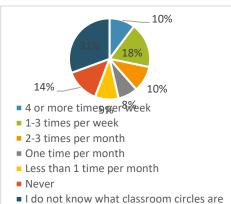
How often do you participate in classroom circles?	Frequency	Valid Percent
4 or more times per week	292	10%
1-3 times per week	511	18%
2-3 times per month	293	10%
One time per month	224	8%
Less than 1 time per month	268	9%
Never	386	14%
I do not know what classroom circles are	870	31%
Total	2844	

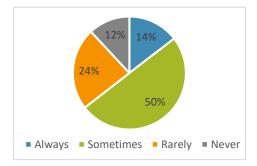


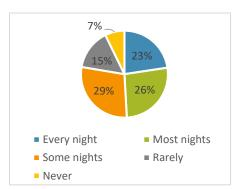
Do you read at home? (Assigned and choice readings)	Frequency	Valid Percent
Every night	635	23%
Most nights	744	27%
Some nights	801	29%
Rarely	424	15%
Never	203	7%
Total	2807	

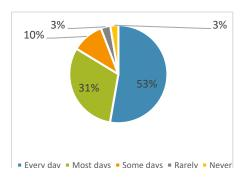
Are you given time to read books of your choice at school?	Frequency	Valid Percent
Every day	1478	53%
Most days	867	31%
Some days	295	11%
Rarely	88	3%
Never	74	3%





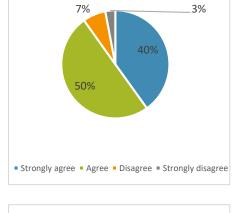




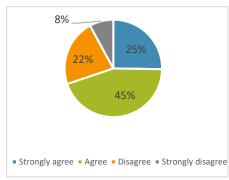


Total	2802	
-------	------	--

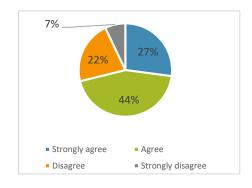
Fine Arts: It is easy for me to schedule my visual and/or performing arts classes and still meet my other school requirements.	Frequency	Valid Percent
Strongly agree	871	40%
Agree	1088	50%
Disagree	149	7%
Strongly disagree	65	3%
Total	2173	



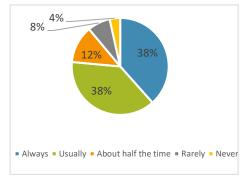
Fine Arts: The skills I learn in my Fine Arts class(es) help me do better in other areas of school and life Frequency		Valid Percent
and life.		
Strongly agree	547	25%
Agree	965	45%
Disagree	481	22%
Strongly disagree	172	8%
Total	2165	



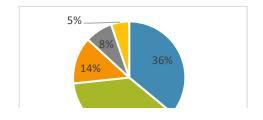
Fine Arts: My Fine Arts class(es) help me feel more connected to my school community.	Frequency	Valid Percent
Strongly agree	584	27%
Agree	950	44%
Disagree	470	22%
Strongly disagree	152	7%
Total	2156	



Humanities: We learn about a wide variety of diverse cultures.		Valid Percent
Always	930	38%
Usually	921	38%
About half the time	302	12%
Rarely	183	8%
Never	85	4%
Total	2421	



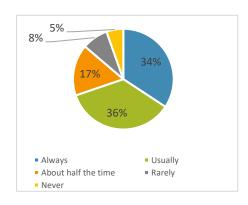
	Valid
Frequency	Percent
869	36%

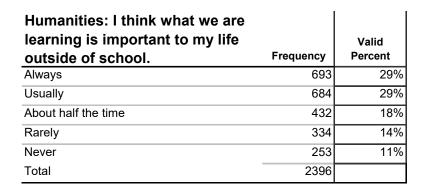


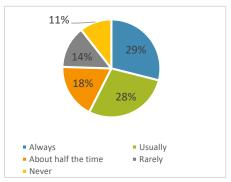
Usually	901	37%
About half the time	326	14%
Rarely	192	8%
Never	126	5%
Total	2414	



Humanities: We connect what we are studying to current events and/or real-world issues.	Frequency	Valid Percent
Always	826	34%
Usually	856	36%
About half the time	397	16%
Rarely	201	8%
Never	131	5%
Total	2411	

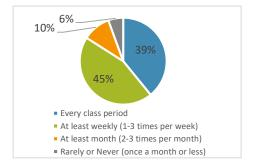




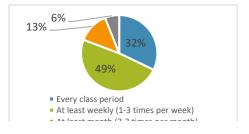


Humanities: In a typical month, how much of your learning time	
is student-led?	Statistic
Average percent	45%
Total responses	2385

Humanities: How often do you		
engage in: Knowing and		Valid
Understanding?	Frequency	Percent
Every class period	938	39%
At least weekly (1-3 times per week)	1077	45%
At least month (2-3 times per month)	250	10%
Rarely or Never (once a month or less)	133	6%
Total	2398	



Humanities: How often do you engage: in Investigating?	Frequency	Valid Percent
Every class period	768	32%
At least weekly (1-3 times per week)	1163	49%
At least month (2-3 times per month)	315	13%
Rarely or Never (once a month or less)	145	6%



Total	2301
Total	2391

Humanities: How often do you engage in: Communicating?	Frequency	Valid Percent
Every class period	932	39%
At least weekly (1-3 times per week)	911	38%
At least month (2-3 times per month)	376	16%
Rarely or Never (once a month or less)	172	7%
Total	2391	

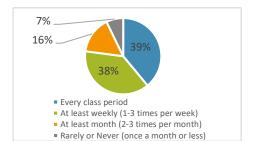
Humanities: How often do you		Valid
engage in: Thinking critically?	Frequency	Percent
Every class period	990	41%
At least weekly (1-3 times per week)	1013	42%
At least month (2-3 times per month)	249	10%
Rarely or Never (once a month or less)	134	6%
Total	2386	

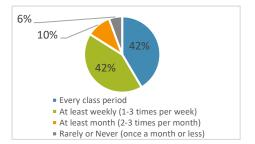
Humanities: How often do you learn about: Civics and		Valid
Government?	Frequency	Percent
Every class period	350	15%
At least weekly (1-3 times per week)	838	35%
At least month (2-3 times per month)	721	30%
Rarely or Never (once a month or less)	484	20%
Total	2393	

Humanities: How often do you learn about: Economics and	Fraguency	Valid Percent
Financial Literacy?	Frequency	Percent
Every class period	254	11%
At least weekly (1-3 times per week)	741	31%
At least month (2-3 times per month)	709	30%
Rarely or Never (once a month or less)	681	29%
Total	2385	

Humanities: How often do you		
learn about: Multicultural Studies?	Frequency	Valid Percent
Every class period	665	28%
At least weekly (1-3 times per week)	1021	43%
At least month (2-3 times per month)	468	20%
Rarely or Never (once a month or less)	228	10%
Total	2382	

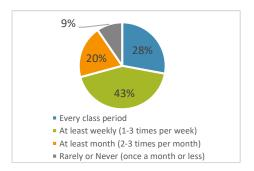
- At least month (2-3 times per month)
- Rarely or Never (once a month or less)



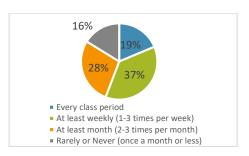








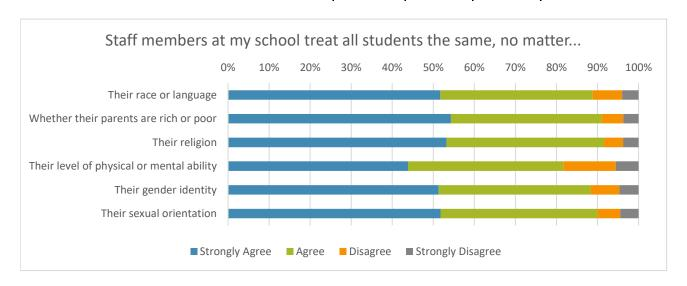
Humanities: How often do you	Frequency	Valid Percent
learn about: Geography? Every class period	444	19%
, ,		
At least weekly (1-3 times per week)	882	37%
At least month (2-3 times per month)	664	28%
Rarely or Never (once a month or less)	385	16%
Total	2375	



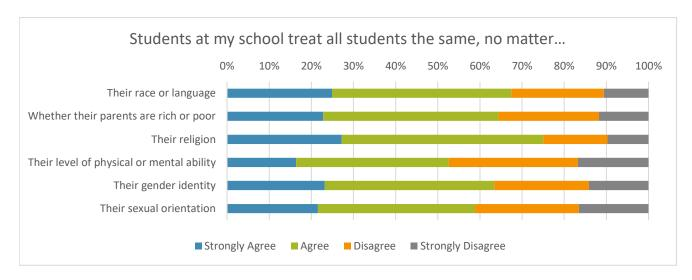
Humanities: How often do you learn about: History (Knowledge and Thinking)?	Frequency	Valid Percent
Every class period	781	33%
At least weekly (1-3 times per week)	959	40%
At least month (2-3 times per month)	422	18%
Rarely or Never (once a month or less)	218	9%
Total	2380	



Staff members at my school treat				
all students the same, no matter	Strongly Agree	Agree	Disagree	Strongly Disagree
Their race or language	1214	873	167	94
Whether their parents are rich or poor	1275	860	125	88
Their religion	1233	889	108	87
Their level of physical or mental ability	1025	883	299	130
Their gender identity	1200	866	164	109
Their sexual orientation	1209	892	131	104



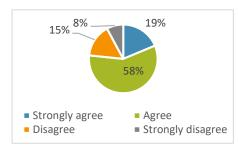
Students at my school treat all students the same, no matter	Strongly Agree	Agree	Disagree	Strongly Disagree
Their race or language	584	998	515	249
Whether their parents are rich or poor	535	974	560	275
Their religion	632	1111	355	226
Their level of physical or mental ability	384	848	718	392
Their gender identity	541	938	524	330
Their sexual orientation	502	871	571	385

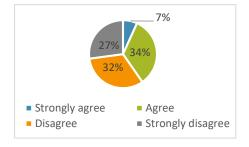


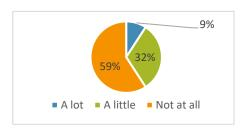
My school is clean and neat in		Valid
general.	Frequency	Percent
Strongly agree	440	19%
Agree	1361	58%
Disagree	365	16%
Strongly disagree	184	8%
Total	2350	

My school is clean and neat in the bathrooms.	Frequency	Valid Percent
Strongly agree	159	7%
Agree	788	34%
Disagree	764	33%
Strongly disagree	637	27%
Total	2348	

I have been bullied at school this		Valid
year.	Frequency	Percent
A lot	215	9%
A little	742	32%
Not at all	1387	59%
Total	2344	



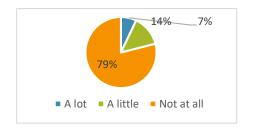




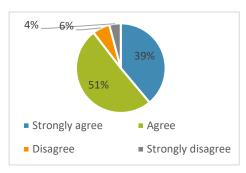
I have been bullied on the way to or from school this year.	Frequency	Valid Percent
A lot	100	4%
A little	305	13%
Not at all	1935	83%
Total	2340	

4%		13%
	83%	
■ A lot	■ A little	■ Not at all

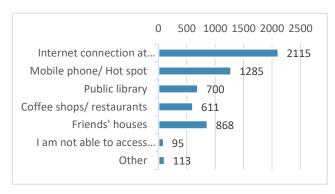
I have been bullied online this		Valid
year.	Frequency	Percent
A lot	165	7%
A little	328	14%
Not at all	1850	79%
Total	2343	



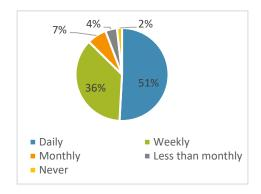
My school has the necessary technology available to support	Frequency	Valid Percent
my learning.		
Strongly agree	893	39%
Agree	1163	51%
Disagree	144	6%
Strongly disagree	95	4%
Total	2295	



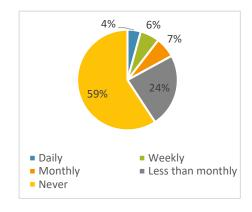
How are you able to access the	
internet outside of school?	Frequency
Internet connection at home	2115
Mobile phone/ Hot spot	1285
Public library	700
Coffee shops/ restaurants	611
Friends' houses	868
I am not able to access the internet outside of school	95
Other	113



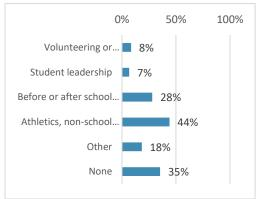
How often do you receive homework assignments that require internet access?	Frequency	Valid Percent
Daily	1166	51%
Weekly	837	37%
Monthly	156	7%
Less than monthly	93	4%
Never	40	2%
Total	2292	



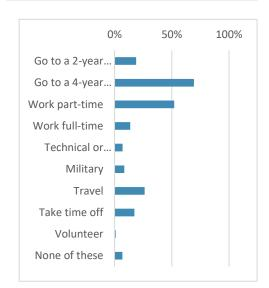
How often are you unable to complete homework assignments because you cannot access the internet?	Frequency	Valid Percent
Daily	98	4%
Weekly	142	6%
Monthly	151	7%
Less than monthly	544	24%
Never	1359	59%
Total	2294	



I am involved in the following after-school activities: (Select all		Valid
that apply.)	Frequency	Percent
Volunteering or service learning	187	8%
Student leadership	150	7%
Before or after school clubs	624	28%
Athletics, non-school sponsored	976	44%
Other	409	18%
None	785	35%
Total responses	2221	



In the first year after high school, I plan to: (Select all that apply.)	Frequency	Valid Percent
Go to a 2-year college	423	19%
Go to a 4-year college	1551	69%
Work part-time	1165	52%
Work full-time	308	14%
Technical or vocational training	156	7%
Military	191	9%
Travel	587	26%
Take time off	389	17%
Volunteer	23	1%
None of these	153	7%
Total responses	2236	



Overall, this is the grade I would		Valid
give my school:	Frequency	Percent
A	323	14%
В	997	44%
С	611	27%
D	177	8%
F	138	6%
Total	2246	

