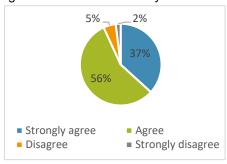
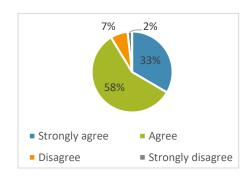
4,840 (40%) of 12,182 high school students completed the 2018 BSD High School Student Survey

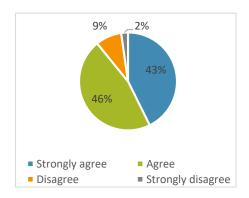
I feel welcome and accepted at this school.	Frequency	Valid Percent
Strongly agree	1682	37%
Agree	2580	56%
Disagree	224	5%
Strongly disagree	89	2%
Total	4575	100%



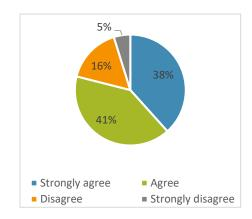
I generally feel safe at my school.	Frequency	Valid Percent
Strongly agree	1523	33%
Agree	2635	58%
Disagree	315	7%
Strongly disagree	81	2%
Total	4554	100%



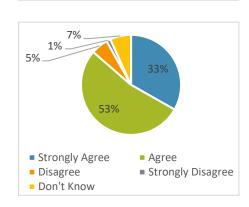
There is at least one adult at school who really cares about me.	Frequency	Valid Percent
Strongly agree	1939	43%
Agree	2110	46%
Disagree	391	9%
Strongly disagree	102	2%
Total	4542	100%



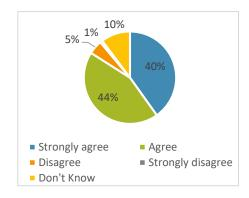
There is at least one adult at school who knows me well enough that I might ask them to help me make decisions.	Frequency	Valid Percent
Strongly agree	1749	38%
Agree	1852	41%
Disagree	741	16%
Strongly disagree	219	5%
Total	4561	100%



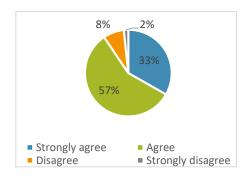
My teachers set high expectations for me.	Frequency	Valid Percent
Strongly Agree	1516	33%
Agree	2429	53%
Disagree	251	5%
Strongly Disagree	60	1%
Don't Know	310	7%
Total	4566	100%



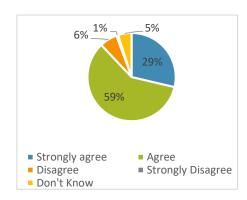
My teachers expect me to attend college.	Frequency	Valid Percent
Strongly agree	1824	40%
Agree	1994	44%
Disagree	223	5%
Strongly disagree	37	1%
Don't Know	467	10%
Total	4545	100%



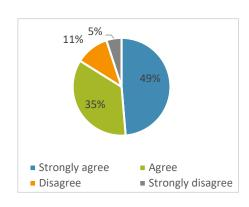
I set goals for my learning this		Valid
year.	Frequency	Percent
Strongly agree	1519	33%
Agree	2624	57%
Disagree	356	8%
Strongly disagree	76	2%
Total	4575	100%



I am on track to meet my learning goals.	Frequency	Valid Percent
Strongly agree	1187	29%
Agree	2455	59%
Disagree	268	6%
Strongly Disagree	26	1%
Don't Know	204	5%
Total	4140	100%



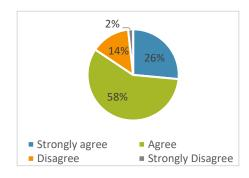
Early release has allowed me to be better prepared for my classes.	Frequency	Valid Percent
Strongly agree	2203	49%
Agree	1595	35%
Disagree	502	11%
Strongly disagree	227	5%
Total	4527	100%



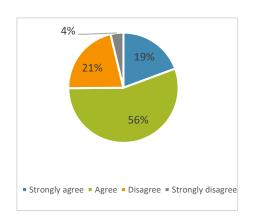
How do you use the Wednesday Early Release time? (Select all	
that apply.)	Frequency
Homework	3308
Making up missed or late assignments	1722
Work	1285
Down time	3009
Other	801
Total	10125

Other		801		
Down time				3009
Work		12	285	
Making up missed or late			1722	
Homework				3308
() 10	000 20	000 30	00 4000

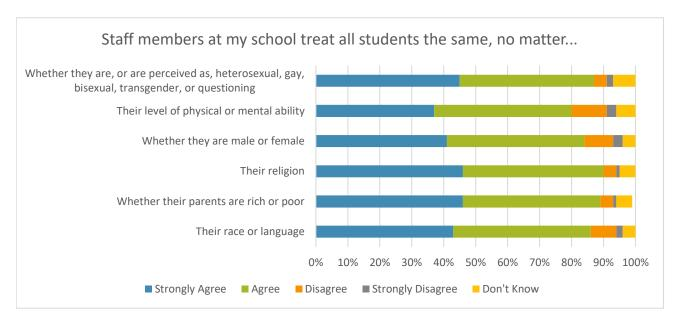
My coursework is challenging for		Valid
me.	Frequency	Percent
Strongly agree	1203	26%
Agree	2631	58%
Disagree	630	14%
Strongly Disagree	80	2%
Total	4544	100%



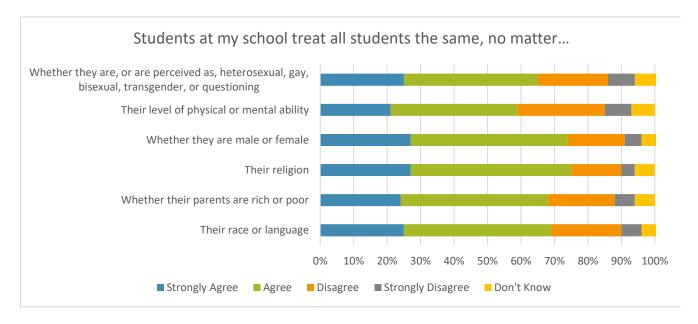
In general, I receive personal feedback from my teachers on how I can improve my school performance.	Frequency	Valid Percent
Strongly agree	878	19%
Agree	2516	56%
Disagree	968	21%
Strongly disagree	171	4%
Total	4533	100%



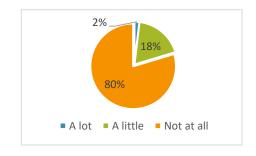
Staff members at my school treat all students the same, no	Strongly			Strongly	Don't
matter	Agree	Agree	Disagree	Disagree	Know
Their race or language	43%	43%	8%	2%	4%
Whether their parents are rich or poor	46%	43%	4%	1%	5%
Their religion	46%	44%	4%	1%	5%
Whether they are male or female	41%	43%	9%	3%	4%
Their level of physical or mental ability	37%	43%	11%	3%	6%
Whether they are, or are perceived as, heterosexual, gay, bisexual, transgender, or questioning	45%	42%	4%	2%	7%



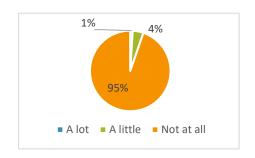
Students at my school treat all students the same, no matter	Strongly Agree	Agree	Disagree	Strongly Disagree	Don't Know
Their race or language	25%	44%	21%	6%	5%
Whether their parents are rich or poor	24%	44%	20%	6%	6%
Their religion	27%	48%	15%	4%	6%
Whether they are male or female	27%	47%	17%	5%	5%
Their level of physical or mental ability	21%	38%	26%	8%	7%
Whether they are, or are perceived as, heterosexual, gay, bisexual, transgender, or questioning	25%	40%	21%	8%	8%



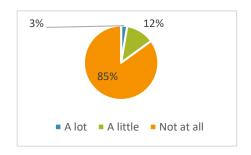
I have been bullied at school this		Valid
year.	Frequency	Percent
A lot	84	2%
A little	828	18%
Not at all	3569	80%
Total	4481	100%



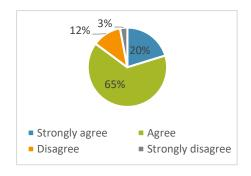
I have been bullied on the way to or from school this year.	Frequency	Valid Percent
A lot	43	1%
A little	194	4%
Not at all	4241	95%
Total	4478	100%



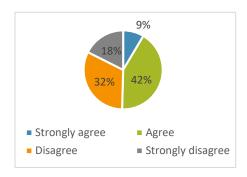
I have been bullied online this year.	Frequency	Valid Percent
A lot	119	3%
A little	554	12%
Not at all	3811	85%
Total	4484	100%



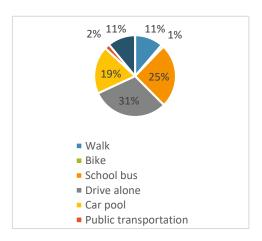
My school is clean and neat in general.	Frequency	Valid Percent
Strongly agree	901	20%
Agree	2891	65%
Disagree	528	12%
Strongly disagree	133	3%
Total	4453	100%



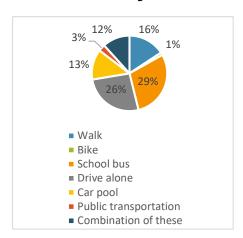
My school is clean and neat in the bathrooms.	Frequency	Valid Percent
Strongly agree	381	9%
Agree	1868	42%
Disagree	1426	32%
Strongly disagree	784	18%
Total	4459	100%



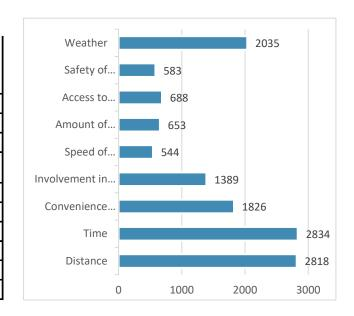
How do you travel to school most days?	Frequency	Valid Percent
Walk	503	11%
Bike	43	1%
School bus	1132	25%
Drive alone	1366	31%
Car pool	846	19%
Public transportation	89	2%
Combination of these	492	11%
Total	4471	100%



How do you travel from school most days?	Frequency	Valid Percent
Walk	703	16%
Bike	51	1%
School bus	1305	29%
Drive alone	1171	26%
Car pool	581	13%
Public transportation	129	3%
Combination of these	523	12%
Total	4463	100%

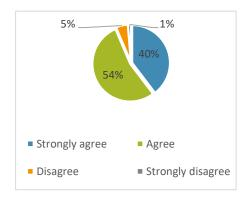


Which affect your decision whether to walk or bike to/ from school? (Select all that apply.)	Frequency
Distance	2818
Time	2834
Convenience of driving	1826
Involvement in after-school activities or work	1389
Speed of traffic along route to school	544
Amount of traffic along route to school	653
Access to sidewalks and pathways	688
Safety of intersections	583
Weather	2035
Total	13370

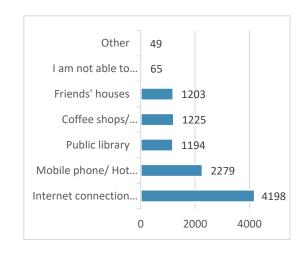


Technology

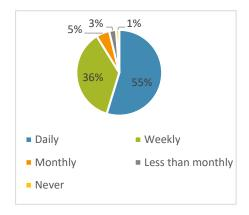
My school has the necessary technology available to support my learning.	Frequency	Valid Percent
Strongly agree	1759	40%
Agree	2393	54%
Disagree	225	5%
Strongly disagree	59	1%
Total	4436	100%



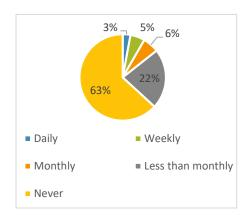
How are you able to access the internet outside of school?	Frequency
Internet connection at home	4198
Mobile phone/ Hot spot	2279
Public library	1194
Coffee shops/ restaurants	1225
Friends' houses	1203
I am not able to access the internet outside of school	65
Other	49
Total	10213



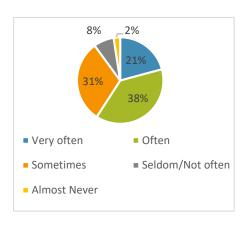
How often do you receive homework assignments that require internet access?	Frequency	Valid Percent
Daily	2426	55%
Weekly	1617	36%
Monthly	221	5%
Less than monthly	116	3%
Never	52	1%
Total	4432	100%



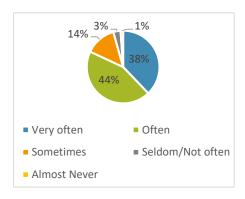
How often are you unable to complete homework assignments because you cannot access the internet?	Frequency	Valid Percent
Daily	129	3%
Weekly	240	5%
Monthly	266	6%
Less than monthly	994	22%
Never	2793	63%
Total	4422	100%



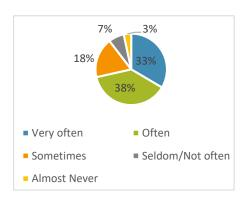
Science: My teacher asks questions that have more than one answer.	Frequency	Valid Percent
Very often	771	21%
Often	1420	38%
Sometimes	1142	31%
Seldom/Not often	282	8%
Almost Never	90	2%
Total	3705	100%



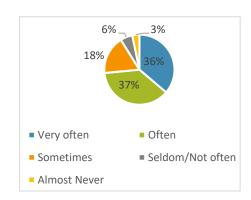
Science: My teacher asks me to give reasons for my answers.	Frequency	Valid Percent
Very often	1404	38%
Often	1635	44%
Sometimes	509	14%
Seldom/Not often	119	3%
Almost Never	42	1%
Total	3709	100%



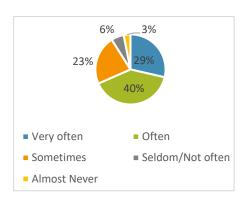
Science: My teacher encourages	Frequency	Valid Percent
me to ask questions.	Frequency	Percent
Very often	1236	33%
Often	1403	38%
Sometimes	669	18%
Seldom/Not often	260	7%
Almost Never	124	3%
Total	3692	100%



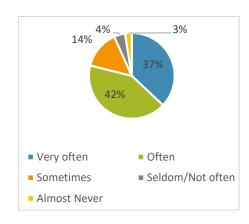
Science: I talk to my classmates about how to solve problems.	Frequency	Valid Percent
Very often	1340	36%
Often	1378	37%
Sometimes	653	18%
Seldom/Not often	207	6%
Almost Never	121	3%
Total	3699	100%



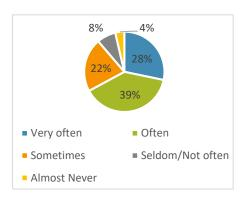
Science: I memorize science facts, formulas, and principles.	Frequency	Valid Percent
Very often	1059	29%
Often	1475	40%
Sometimes	839	23%
Seldom/Not often	216	6%
Almost Never	115	3%
Total	3704	100%



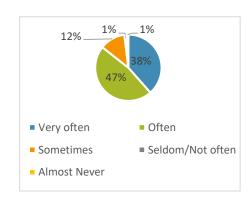
Science: I listen to the teacher give a lecture or presentation for the whole class.	Frequency	Valid Percent
Very often	1372	37%
Often	1552	42%
Sometimes	533	14%
Seldom/Not often	155	4%
Almost Never	94	3%
Total	3706	100%



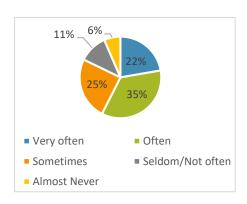
Science: I learn from my classmates.	Frequency	Valid Percent
Very often	1043	28%
Often	1434	39%
Sometimes	798	22%
Seldom/Not often	281	8%
Almost Never	134	4%
Total	3690	100%



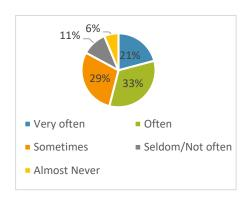
Science: I use information to support my answers.	Frequency	Valid Percent
Very often	1419	38%
Often	1738	47%
Sometimes	458	12%
Seldom/Not often	48	1%
Almost Never	24	1%
Total	3687	100%



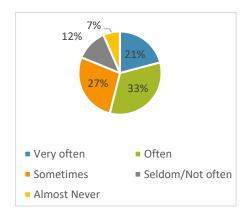
Science: I read our textbooks and other resource materials.	Frequency	Valid Percent
Very often	825	22%
Often	1303	35%
Sometimes	915	25%
Seldom/Not often	419	11%
Almost Never	240	6%
Total	3702	100%



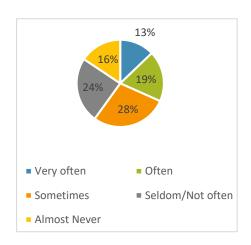
Science: We relate what we are learning to our daily lives.	Frequency	Valid Percent
Very often	770	21%
Often	1222	33%
Sometimes	1066	29%
Seldom/Not often	399	11%
Almost Never	232	6%
Total	3689	100%



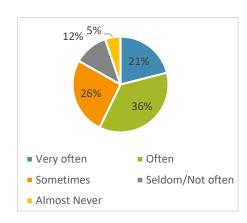
Science: We connect what we are studying to current events or real-world problems.	Frequency	Valid Percent
Very often	769	21%
Often	1218	33%
Sometimes	1001	27%
Seldom/Not often	454	12%
Almost Never	240	7%
Total	3682	100%



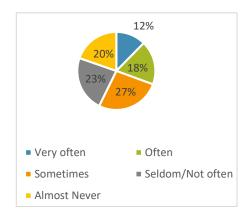
Science: I don't see a connection between what we are studying and my life outside of school.	Frequency	Valid Percent
Very often	472	13%
Often	692	19%
Sometimes	1040	28%
Seldom/Not often	897	24%
Almost Never	575	16%
Total	3676	100%



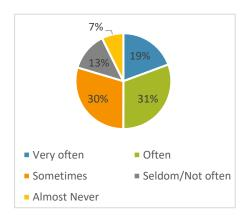
Science: My teacher encourages me to use real-world examples in my thinking.	Frequency	Valid Percent
Very often	772	21%
Often	1326	36%
Sometimes	954	26%
Seldom/Not often	425	12%
Almost Never	191	5%
Total	3668	100%



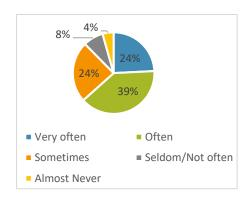
Science: I don't think what we are studying is important outside of school.	Frequency	Valid Percent
Very often	455	12%
Often	669	18%
Sometimes	980	27%
Seldom/Not often	847	23%
Almost Never	723	20%
Total	3674	100%



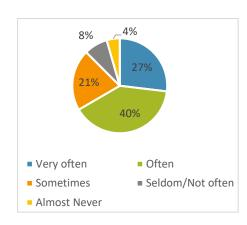
Science: I think what we are learning is related to my life outside of school.	Frequency	Valid Percent
Very often	710	19%
Often	1125	31%
Sometimes	1084	30%
Seldom/Not often	479	13%
Almost Never	269	7%
Total	3667	100%



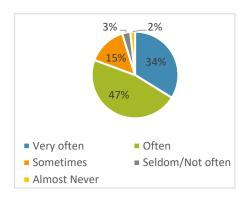
Science: My teacher provides feedback on how well I am doing.	Frequency	Valid Percent
Very often	894	24%
Often	1447	39%
Sometimes	895	24%
Seldom/Not often	295	8%
Almost Never	162	4%
Total	3693	100%



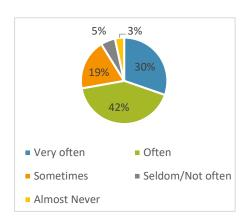
Science: My teacher helps me understand my work so I can do better.	Frequency	Valid Percent
Very often	992	27%
Often	1464	40%
Sometimes	770	21%
Seldom/Not often	297	8%
Almost Never	164	4%
Total	3687	100%



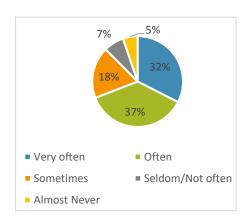
Science: I understand what is		Valid
expected of me.	Frequency	Percent
Very often	1244	34%
Often	1723	47%
Sometimes	537	15%
Seldom/Not often	111	3%
Almost Never	65	2%
Total	3680	100%



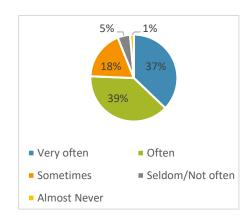
Science: My teacher clearly explains what I should be learning.	Frequency	Valid Percent
Very often	1115	30%
Often	1541	42%
Sometimes	697	19%
Seldom/Not often	200	5%
Almost Never	126	3%
Total	3679	100%



Science: My teacher only gives us tests at the end of the unit we are studying.	Frequency	Valid Percent
Very often	1197	32%
Often	1352	37%
Sometimes	678	18%
Seldom/Not often	266	7%
Almost Never	192	5%
Total	3685	100%

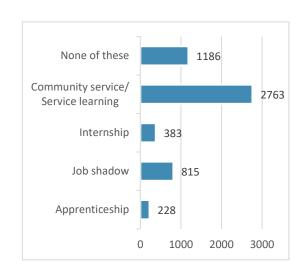


Science: If I don't understand something, I know I'll have a chance to ask questions about it.	Frequency	Valid Percent
Very often	1353	37%
Often	1403	39%
Sometimes	667	18%
Seldom/Not often	168	5%
Almost Never	52	1%
Total	3643	100%

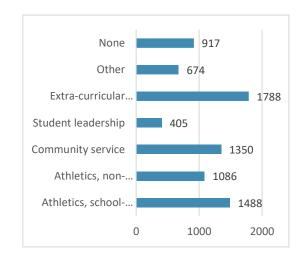


High School Experiences

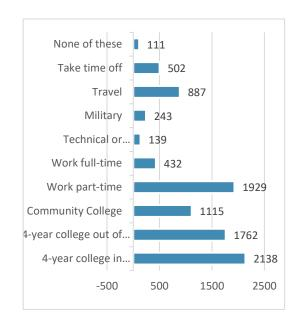
I have participated in the following career-related experiences: (Select all that	
apply.)	Frequency
Apprenticeship	228
Job shadow	815
Internship	383
Community service/ Service learning	2763
None of these	1186
Total	5375



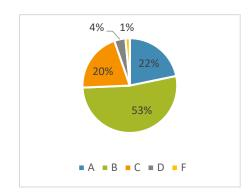
I am involved in the following after-school activities: (Select all	
that apply.)	Frequency
Athletics, school-sponsored	1488
Athletics, non-school-sponsored	1086
Community service	1350
Student leadership	405
Extra-curricular activities	1788
Other	674
None	917
Total	7708



In the first year after high school, I plan to: (Select all that apply.)	Frequency
4-year college in Oregon	2138
4-year college out of state	1762
Community College	1115
Work part-time	1929
Work full-time	432
Technical or vocational training	139
Military	243
Travel	887
Take time off	502
None of these	111
Total	9258



Overall, this is the grade I would	F=====================================	Valid
give my school:	Frequency	Percent
A	923	22%
В	2230	53%
С	864	20%
D	162	4%
F	63	1%
Total	4242	100%



What grade are you in?	Frequency	Valid Percent
9th	1293	27%
10th	1257	26%
11th	1158	24%
12th	1131	23%
Total	4839	100%

